

STUDENT EQUITY: A PLAN FOR ACTION

Planning Meeting



INTRODUCTIONS





GOALS FOR OUR MEETING



TODAY WE WILL:

- Reach consensus on populations to be targeted for increasing participation and success
- Identify key research questions that will inform action plans

BACKGROUND

Judy Miner



ACTIONS TO DATE

Review of 2010 Student Equity Plan

Equity priorities added to 12-13 program review prompts

EMERGING THEMES

Mia Casey



KEY THEMES

FOR STUDENTS:

More Orientations
Develop Cohorts
Mentor/Mentee

Life skills/Time management How to Navigate the System Bigger picture planning

Financial Support Internship programs Understanding Resources Establishing Connections

Improving Skills

Informing More Broadly

Mitigating

FOR FACULTY/STAFF:

Campus Conversations Reconnect the Campus Rebuild Morale

Training for specific populations Inform/build sensitivity to needs Professional Development

More detailed research data Closer review of data Better communication on decisions

INSTITUTIONAL GOALS

Equity is built into the Educational Strategic Master Plan (ESMP)

Goal:

Improve student outcomes, close the achievement gap, increase student success

Metrics:

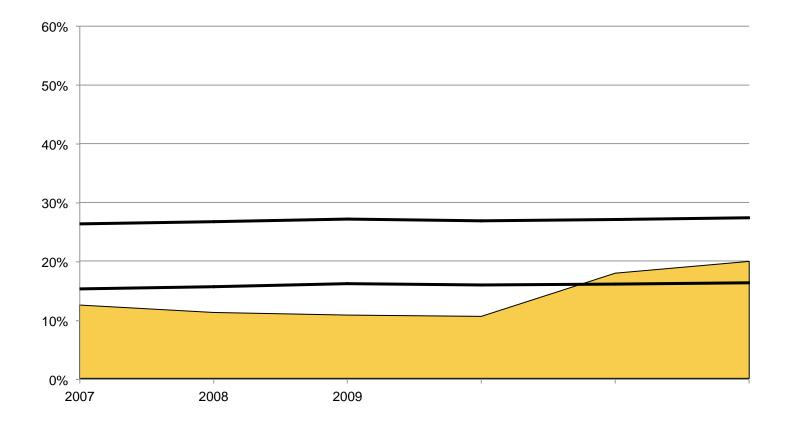
Success rate of historically underserved student groups

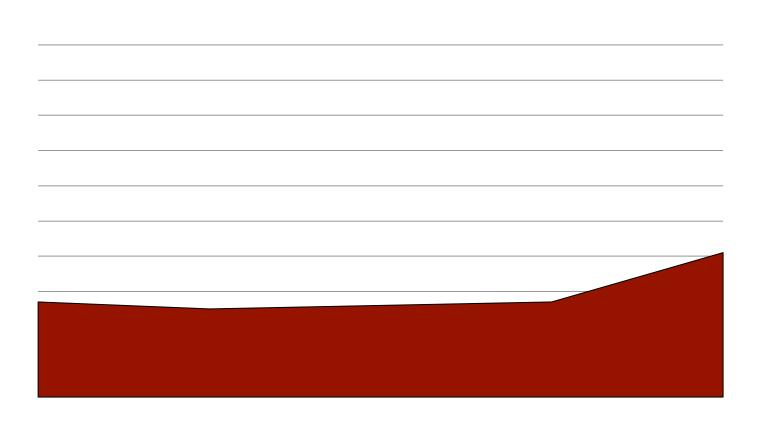
Transfer Velocity Cohort Report

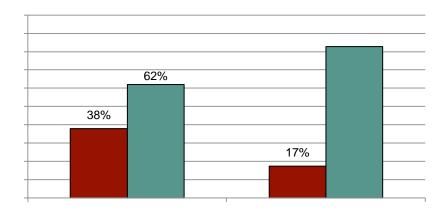
Certificates and degrees awarded to historically underserved student groups

Persistence rate by ethnicity

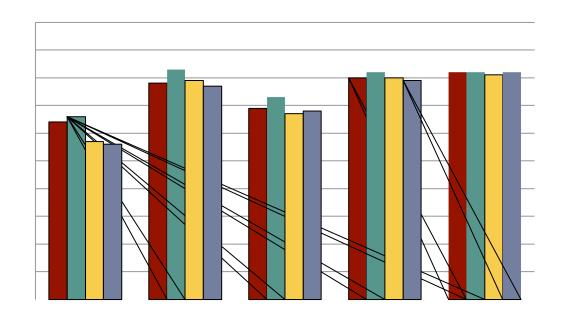








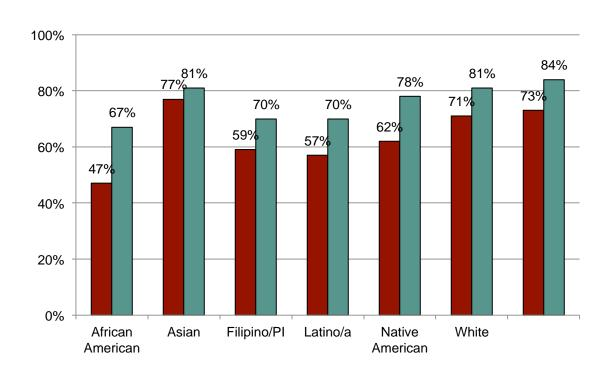
Foothill College Fall 2009 to Fall 2012 Course Success Rates by Ethnicity



F0-(0)(#)0.4(5)-0.2(G)0.4(2(")0.4H)0.4(')-0.202(")0.4'%-00209, 20-(0)%'1)40-(0)%(10-(0)%%)-J'F0-(0)(#)0.4(J)0.5(')-0.20G2(")0.4H2(")0.4+: 2(")0.4H2(")0.4+: 2(")0.4H2(")0.4H2(")0.4+: 2(")0.4H2(")0

(0%) - (1%) - (0)% -

Foothill College 2011-2012 Course Success Rates by Instructional Method and Ethnicity



!+,#&">'?@A('BCDE'

(99'8., 2"-.8J'#"<)#29"88'+0".; -\&\(/J')77")#'.+\(''67\)"#\(-&\)"8, &&\('88').')\('9+:\)"#\(#).\(''\)"-\(+-9\)"\(*+, #8\)"8='

2013 Student Success Scorecard Foothill College Basic Skills Education Progress

ı



ı

ı

ı



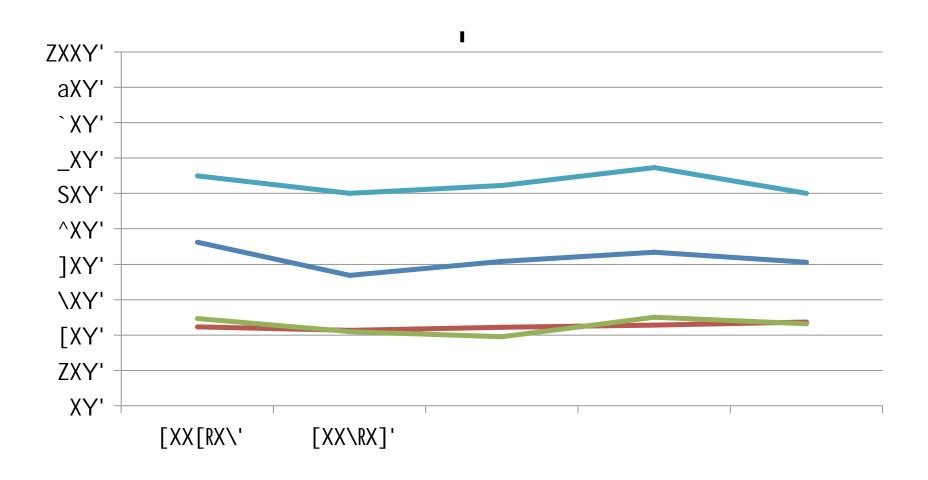
ı

ı

ı



ESLL 2002-2003 to 2006-2007 Cohorts





THE WORK CONTINUES

